

4 2008

1. 1
 2. 1
 3. 3
 4. 4
 5. 5
 6. 8
 7. 8

1.

4- 2008

2- 3-
 , 4-

6

(. 1).

4- 2008
 301,42

18,42%

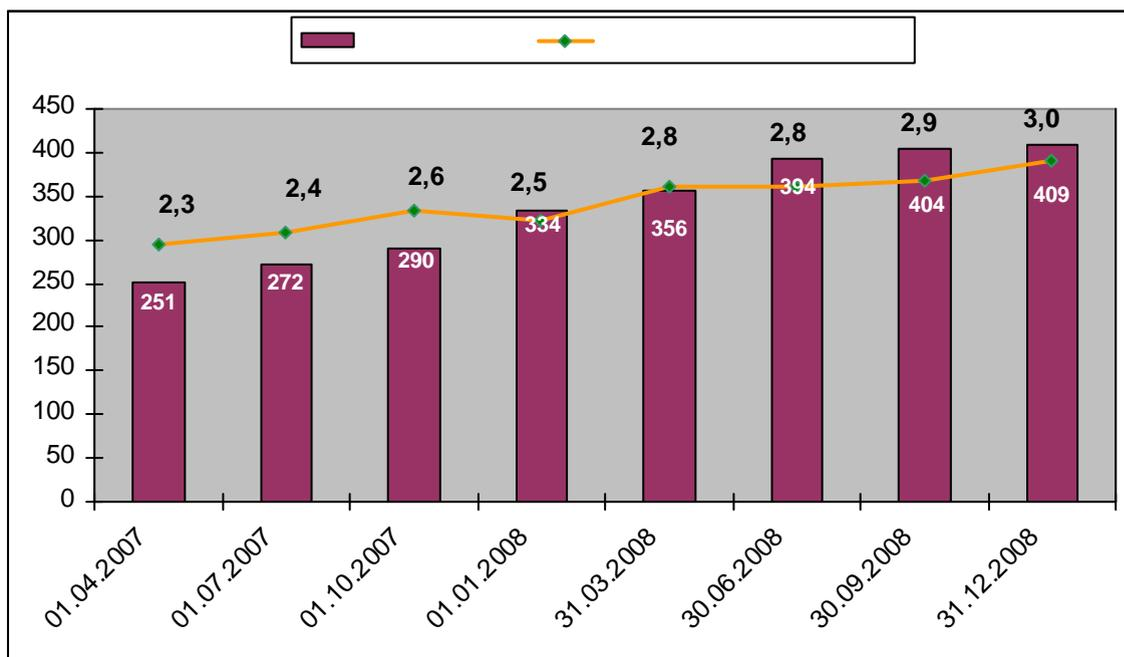
1.

2008

	01.01.2008	01.10.2008	31.12.2008	4 2008	2008
()	1174,02	369,47	301,42	-18,42%	-74,33%
()	3158,76	1848,66	631,89	-65,82%	-80,00%
HANG SENG ()	27812,65	17880,68	14235,5	-20,39%	-48,82%
WSE WIG ()	55648,53	37367,32	27228,641	-27,13%	-51,07%
DAX ()	8038,6	5831,02	4810,2	-17,51%	-40,16%
S&P 500 ()	1468,36	1166,36	903,25	-22,56%	-38,49%
FTSE 100 ()	6456,9	4902,45	4434,17	-9,55%	-31,33%
NIKKEI 225 ()	15307,78	11259,86	8859,56	-21,32%	-42,12%

2.

4 2008 5
 (10 –) 31.12.2008 409,
 1244
 0,1 3,0 (. 1).



. 1. 01.01.2007 31.12.2008 .

(. 2). , 4 2008 , 796
 2,1%, – 38%. ,
 (+70 , +213). 636
 (79,9%).

2.

2008

01.01.2008	577	14	25	3	15	423		63	34
30.09.2008	780	24	34	4	19	566		90	43
31.12.2008	888	32	41	4	22	636	1	107	45
4	2,1%	33,3%	20,6%	0,0%	15,8%	12,4%		18,9%	4,7%
	38,0%	128,6%	64,0%	33,3%	46,7%	50,4%		69,8%	32,4%

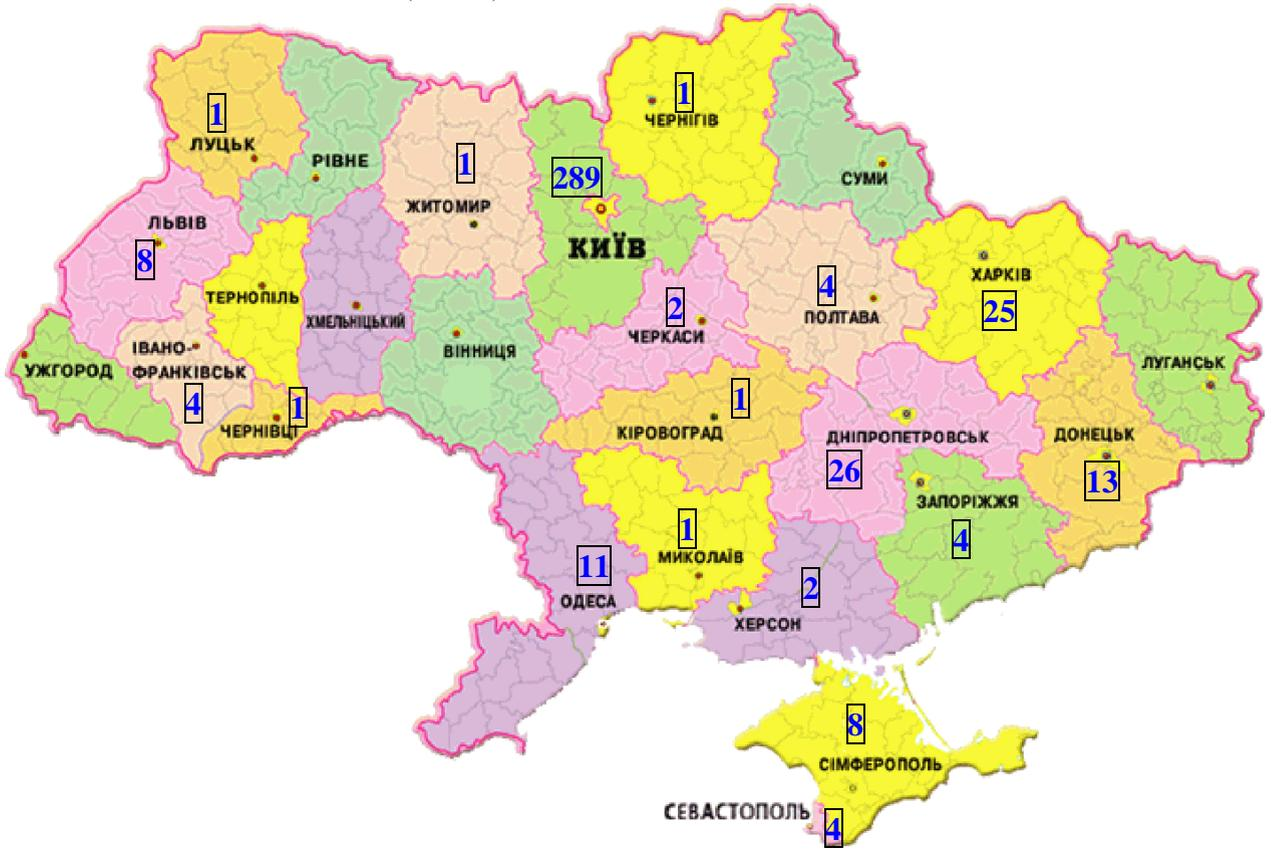
2 – 3 2009 .

3.

(. 2) 69,99% ,
(. 3) .

70,9%

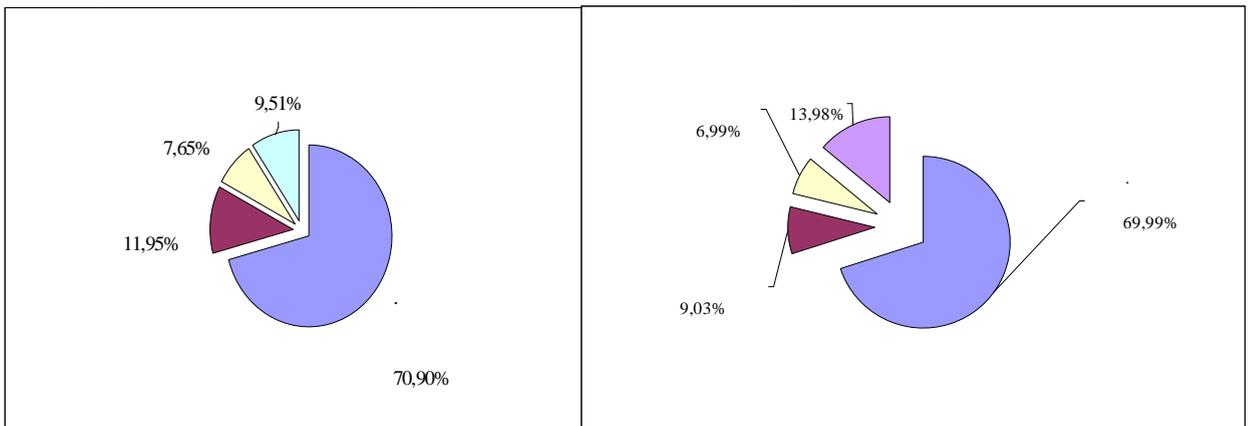
289



. 2.

31.12.2008 .

), - (6,99% 7,65%), (9,03% 11,95%

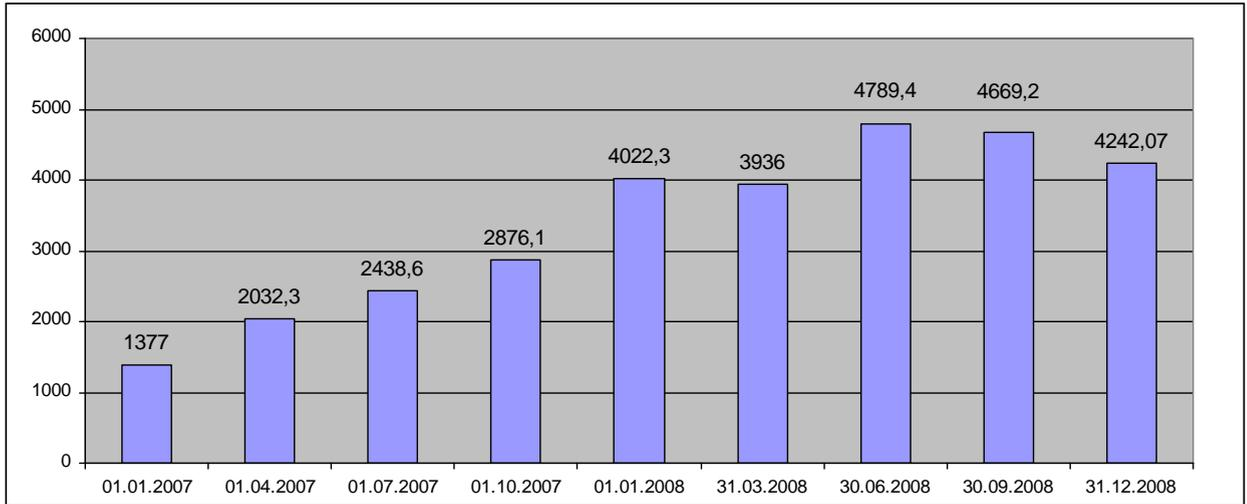


. 3.

31.12.2008.

4.

, 4
 , +5,46%) (. 4). 4242,07 . (-9,15%
 3



. 4. 2007-2008

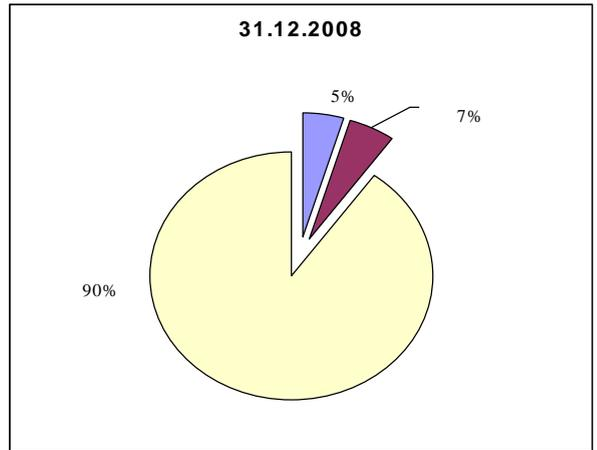
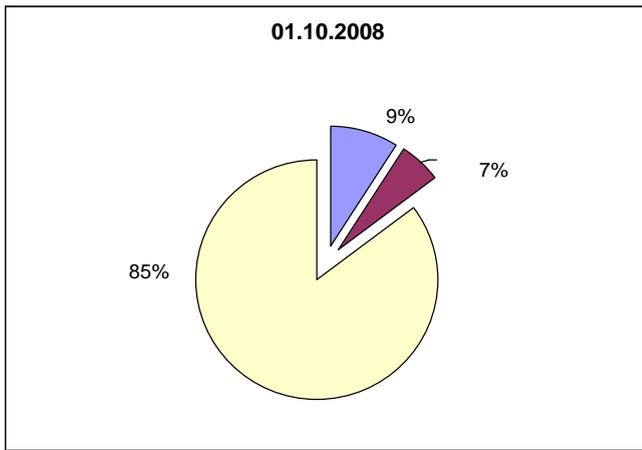
,
 204,92 . . (. 3). 52,03% (-63,72%)

3.

2008

	01.01.2008, .	01.10.2008, .	31.12.2008, .	4	
	564,8	427,2	204,92	-52,03%	-63,72%
	294,1	258	213,13	-17,39%	-27,53%
	3163,4	3984	3817,62	-4,18%	20,68%
	4022,3	4669,2	4242,07	-9,15%	5,46%

5% 9% . (. 5). , - 90% (+5% 3-)-



. 5.

2008 .

: 4153,8

3807,5 (-8,34%) – (. 4).
 (-51,74%) (-17,16%) , ,
 – 2,59%.

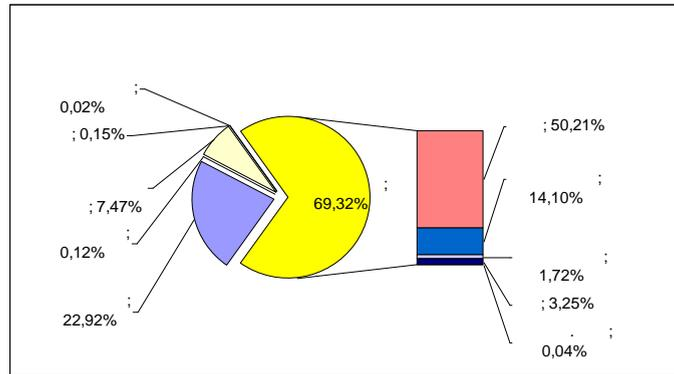
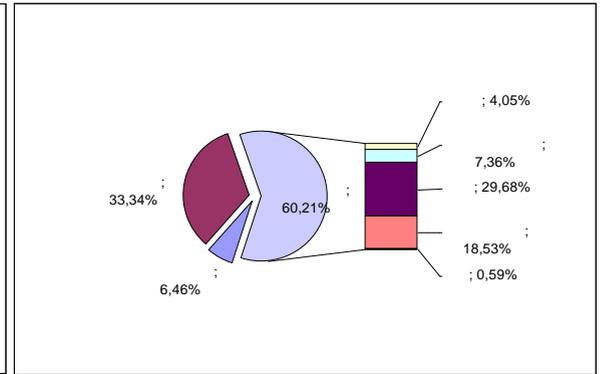
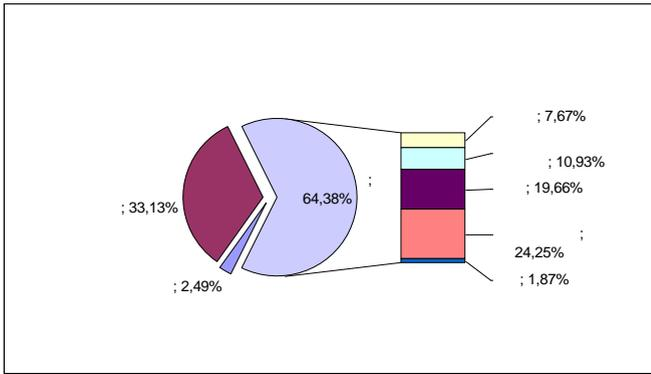
4.

2008

	01.01.2008,	01.10.2008,	31.12.2008,	4	
	555,4	423,6	204,4	-51,74%	-63,19%
	283,4	254	210,4	-17,16%	-25,75%
	2781,3	3476,2	3386,3	-2,59%	21,75%
	3620,1	4153,8	3807,5	-8,34%	5,18%

5.

64,38% 60,21% 33,13% 33,34% , –
 – 69,32% 7,47%,
 0,48 (. .) 0,36 . . ,
 2,14 . . 3,46 . . –
 0,02 . . 0,46 . . ,

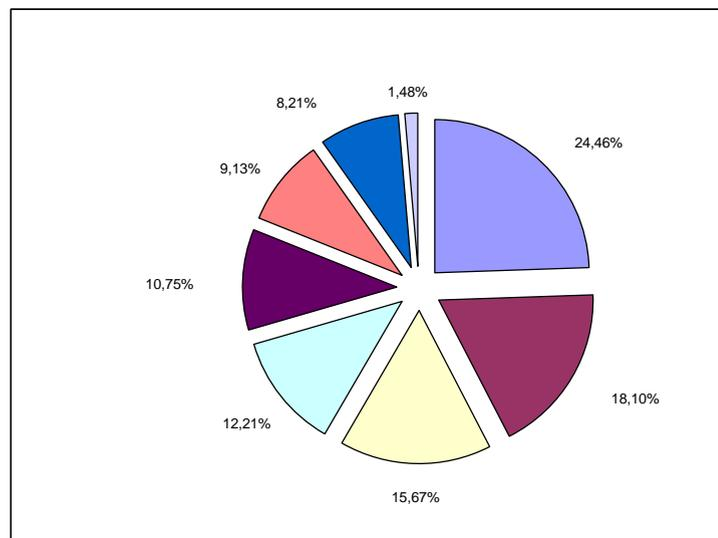


. 6.

31.12.2008

. 7, 31.12.2008
 (24,46% +0,03 . .)
 (9,13%, -0,29 . .),

(18,10% -0,11 . .).



. 7.

31.12.2008 ¹.

2008

« » (DNEN),

